PROFILE:

Canadian Substance Use Costs and Harms

More information can be found at www.csuch.ca

\$0.1

0% \$3 1%

\$146

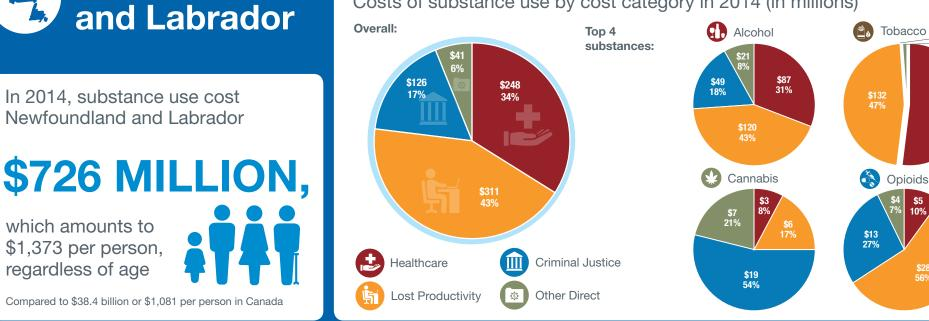
52%

\$5

10%

\$28 56%

Costs of substance use by cost category in 2014 (in millions)



Overall costs by substance in 2014 (in millions)

Newfoundland

In 2014, substance use cost

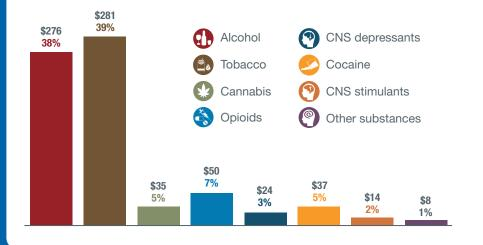
Newfoundland and Labrador

Compared to \$38.4 billion or \$1,081 per person in Canada

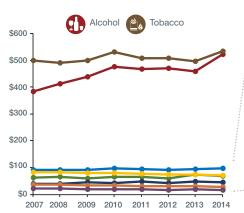
which amounts to

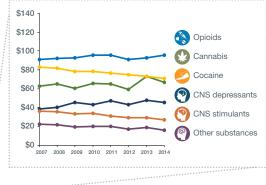
regardless of age

\$1,373 per person,



Per person costs by substance over time





© Canadian Centre on Substance Use and Addiction, 2018.





Universitv Canadian Institute for of Victoria Substance Use Research

Suggested citation: Canadian Substance Use Costs and Harms Scientific Working Group, (2018), Canadian substance use costs and harms in the provinces and territories (2007-2014). Prepared by the Canadian Institute for Substance Use Research and the Canadian Centre on Substance Use and Addiction. Ottawa, Ont.: Canadian Centre on Substance Use and Addiction